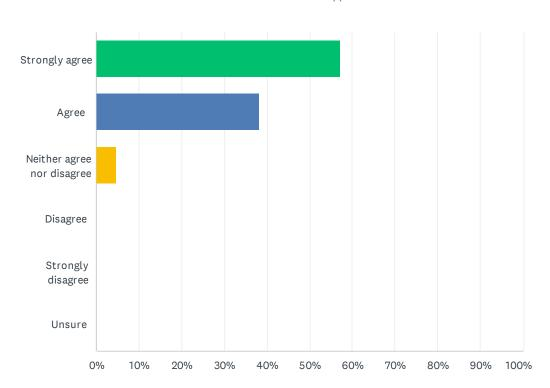
Q1 Gain more knowledge about equity-related issues.

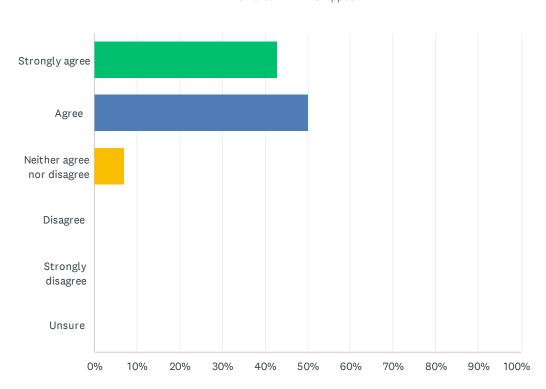




| ANSWER CHOICES | RESPONSES | |
|----------------------------|-----------|----|
| Strongly agree | 57.14% | 24 |
| Agree | 38.10% | 16 |
| Neither agree nor disagree | 4.76% | 2 |
| Disagree | 0.00% | 0 |
| Strongly disagree | 0.00% | 0 |
| Unsure | 0.00% | 0 |
| TOTAL | | 42 |

Q2 Develop skills to advance our team's project

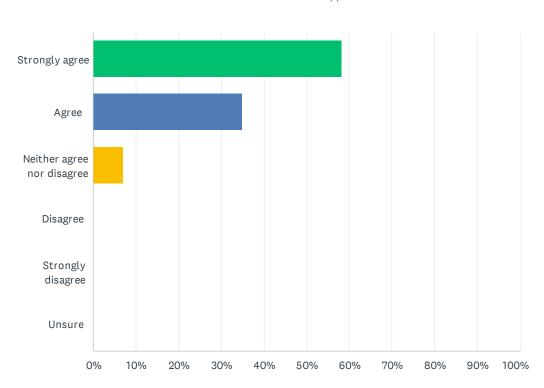
Answered: 42 Skipped: 1



| ANSWER CHOICES | RESPONSES | |
|----------------------------|-----------|----|
| Strongly agree | 42.86% | 18 |
| Agree | 50.00% | 21 |
| Neither agree nor disagree | 7.14% | 3 |
| Disagree | 0.00% | 0 |
| Strongly disagree | 0.00% | 0 |
| Unsure | 0.00% | 0 |
| TOTAL | | 42 |

Q3 Feel more ready to become a change agent in my community.

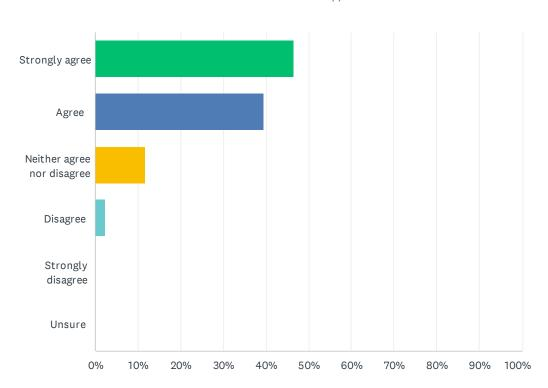




| ANSWER CHOICES | RESPONSES | |
|----------------------------|-----------|----|
| Strongly agree | 58.14% | 25 |
| Agree | 34.88% | 15 |
| Neither agree nor disagree | 6.98% | 3 |
| Disagree | 0.00% | 0 |
| Strongly disagree | 0.00% | 0 |
| Unsure | 0.00% | 0 |
| TOTAL | | 43 |

Q4 Become a stronger leader and team-builder.

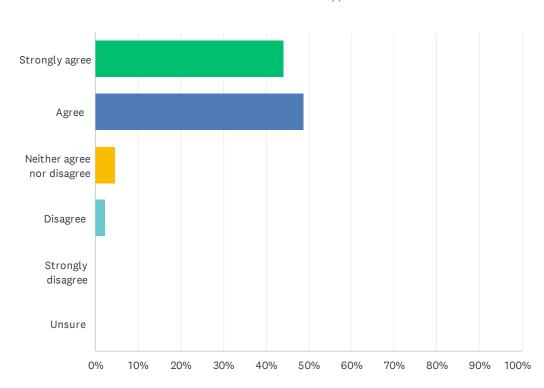




| ANSWER CHOICES | RESPONSES | |
|----------------------------|-----------|----|
| Strongly agree | 46.51% | 20 |
| Agree | 39.53% | 17 |
| Neither agree nor disagree | 11.63% | 5 |
| Disagree | 2.33% | 1 |
| Strongly disagree | 0.00% | 0 |
| Unsure | 0.00% | 0 |
| TOTAL | | 43 |

Q5 Prepare to implement our team's project.

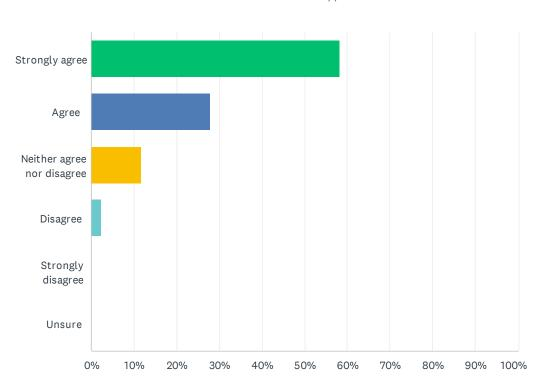




| ANSWER CHOICES | RESPONSES | |
|----------------------------|-----------|----|
| Strongly agree | 44.19% | 19 |
| Agree | 48.84% | 21 |
| Neither agree nor disagree | 4.65% | 2 |
| Disagree | 2.33% | 1 |
| Strongly disagree | 0.00% | 0 |
| Unsure | 0.00% | 0 |
| TOTAL | | 43 |

Q6 Make connections that will support our team's project.

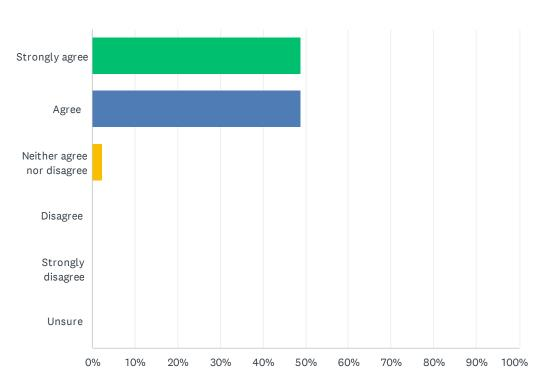




| ANSWER CHOICES | RESPONSES | |
|----------------------------|-----------|----|
| Strongly agree | 58.14% | 25 |
| Agree | 27.91% | 12 |
| Neither agree nor disagree | 11.63% | 5 |
| Disagree | 2.33% | 1 |
| Strongly disagree | 0.00% | 0 |
| Unsure | 0.00% | 0 |
| TOTAL | | 43 |

Q7 Learn about tools that I can use to advance our team's project.

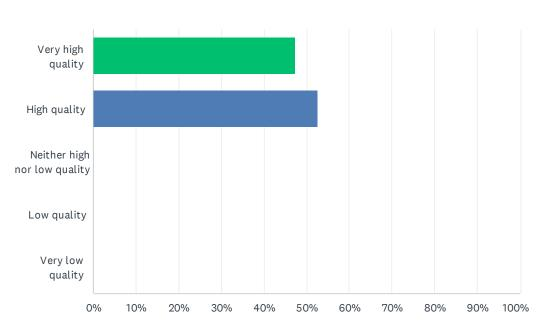




| ANSWER CHOICES | RESPONSES | |
|----------------------------|-----------|----|
| Strongly agree | 48.84% | 21 |
| Agree | 48.84% | 21 |
| Neither agree nor disagree | 2.33% | 1 |
| Disagree | 0.00% | 0 |
| Strongly disagree | 0.00% | 0 |
| Unsure | 0.00% | 0 |
| TOTAL | | 43 |

Q8 The facilitation and organization of the program

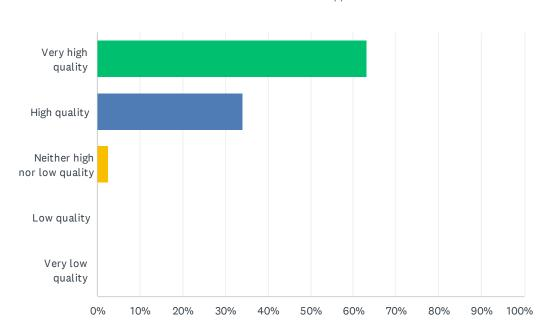




| ANSWER CHOICES | RESPONSES | |
|------------------------------|-----------|----|
| Very high quality | 47.37% | 18 |
| High quality | 52.63% | 20 |
| Neither high nor low quality | 0.00% | 0 |
| Low quality | 0.00% | 0 |
| Very low quality | 0.00% | 0 |
| TOTAL | | 38 |

Q9 The speakers and presentations

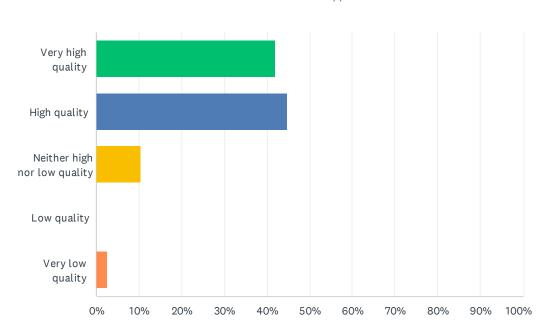




| ANSWER CHOICES | RESPONSES | |
|------------------------------|-----------|----|
| Very high quality | 63.16% | 24 |
| High quality | 34.21% | 13 |
| Neither high nor low quality | 2.63% | 1 |
| Low quality | 0.00% | 0 |
| Very low quality | 0.00% | 0 |
| TOTAL | | 38 |

Q10 The content in a virtual format

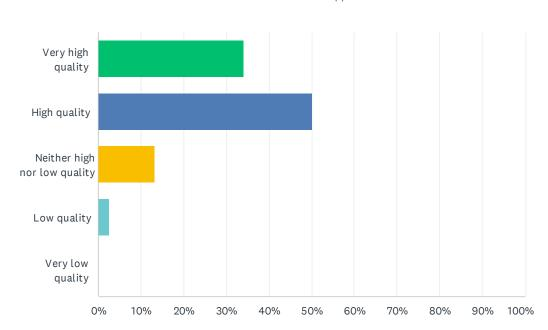




| ANSWER CHOICES | RESPONSES | |
|------------------------------|-----------|----|
| Very high quality | 42.11% | 16 |
| High quality | 44.74% | 17 |
| Neither high nor low quality | 10.53% | 4 |
| Low quality | 0.00% | 0 |
| Very low quality | 2.63% | 1 |
| TOTAL | | 38 |

Q11 The interaction (chat, breakouts, etc.) through the virtual format

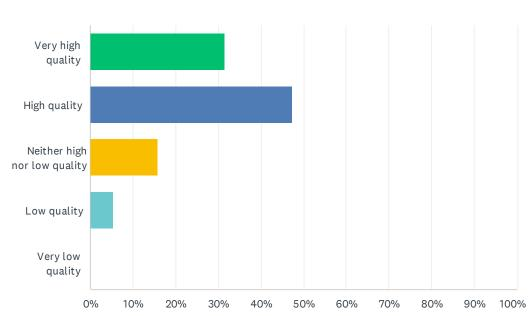




| ANSWER CHOICES | RESPONSES | |
|------------------------------|-----------|----|
| Very high quality | 34.21% | 13 |
| High quality | 50.00% | 19 |
| Neither high nor low quality | 13.16% | 5 |
| Low quality | 2.63% | 1 |
| Very low quality | 0.00% | 0 |
| TOTAL | | 38 |

Q12 The pre-Institute communications, preparation, and logistics





| ANSWER CHOICES | RESPONSES |
|------------------------------|-----------|
| Very high quality | 31.58% |
| High quality | 47.37% |
| Neither high nor low quality | 15.79% |
| Low quality | 5.26% |
| Very low quality | 0.00% |
| TOTAL | 38 |

Q13 What type of participant were you?

Youth Leader

Adult Mentor

0%

10%

20%

30%



60%

70%

80%

90%

100%



50%

40%

Q14 What are your overall impressions of the Institute?

Answered: 37 Skipped: 6

Q15 What is one thing that could be done to improve the Institute in the future?

Answered: 36 Skipped: 7

Q16 How likely is it that you would have taken on this equity agenda without having been engaged in the True Leaders in Equity Institute?

Answered: 35 Skipped: 8

Q17 What is your name?

Answered: 37 Skipped: 6